DTC	P0973	Shift Solenoid "A" Control Circuit Low (Shift Solenoid Valve S1)
DTC	P0974	Shift Solenoid "A" Control Circuit High (Shift Solenoid Valve S1)

DESCRIPTION

Shifting from 1st to 5th is performed in combination with the ON and OFF operations of the shift solenoid valves S1, S2, SR, SL1 and SL2 which are controlled by the ECM. If an open or short circuit occurs in any of the shift solenoid valves, the ECM controls the remaining normal shift solenoid valve to allow the vehicle to be driven smoothly (See page AT-34).

DTC No.	DTC Detection Conditions	Trouble Areas
P0973	ECM detects short in solenoid valve S1 circuit 2 times when solenoid valve S1 is operated. (1-trip detection logic)	 Short in shift solenoid valve S1 circuit Shift solenoid valve S1 ECM
P0974	ECM detects open in solenoid valve S1 circuit 2 times when solenoid valve S1 is not operated. (1-trip detection logic)	 Open in shift solenoid valve S1 circuit Shift solenoid valve S1 ECM

MONITOR DESCRIPTION

These DTCs indicate an open or short in the shift solenoid valve S1 circuit. When there is an open or short circuit in any shift solenoid valve circuits, the ECM detects the problem, illuminates the MIL and stores the DTC. When the shift solenoid valve S1 is ON, if the resistance is 8 Ω or less, the ECM determines that there is a short malfunction in the shift solenoid valve S1 circuit.

When the shift solenoid value S1 is OFF, if the resistance is 100 k Ω or more, the ECM determines that the shift solenoid value S1 circuit is open (See page AT-34).

MONITOR STRATEGY

Related DTCs	P0973: Shift solenoid valve S1/Range check (Low resistance) P0974: Shift solenoid valve S1/Range check (High resistance)		
Required sensors/Components	Shift solenoid valve S1		
Frequency of operation	Continuous		
Duration	0.128 seconds or more		
MIL operation	Immediate		
Sequence of operation	None		

TYPICAL ENABLING CONDITIONS

P0973: Range check (Low resistance)

The monitor will run whenever the following DTCs are not present.	None
Shift solenoid valve S1	ON

P0974: Range check (High resistance)

The monitor will run whenever the following DTCs are not present.	None
Shift solenoid valve S1	OFF

TYPICAL MALFUNCTION THRESHOLDS

P0973: Range check (Low resistance)

Shift solenoid valve S1 resistance	8 Ω or less
------------------------------------	-------------

AT-112 A750E AUTOMATIC TRANSMISSION – AUTOMATIC TRANSMISSION SYSTEM

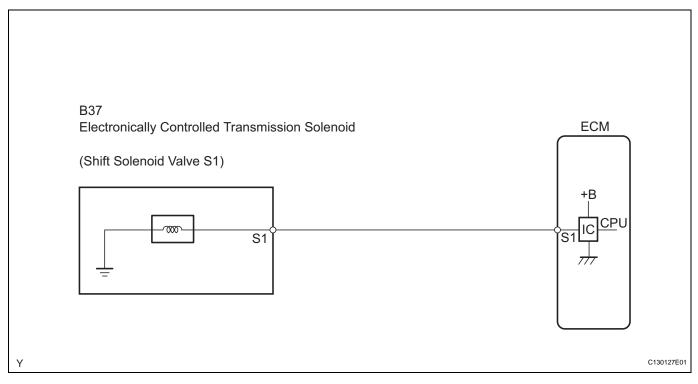
P0974: Range check (High resistance)

Shift solenoid valve S1 resistance	100 k Ω or more

COMPONENT OPERATING RANGE

Shift solenoid value S1 resistance 11 to 15 Ω at 20°C (68°F)

WIRING DIAGRAM



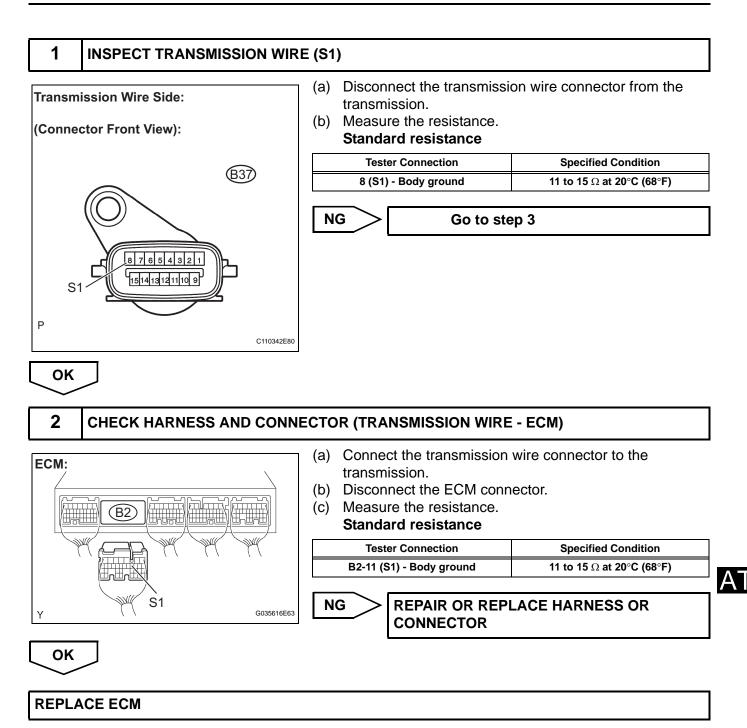


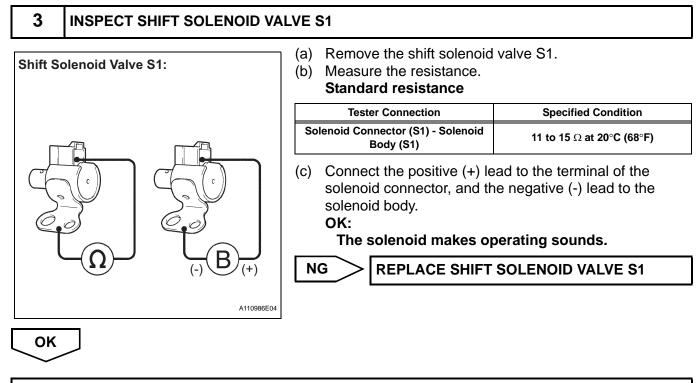
INSPECTION PROCEDURE

HINT:

The shift solenoid valve S1 is turned on/off normally when the shift lever is in the D position:

Gearshift controlled by ECM	1st	2nd	3rd	4th	5th
Shift solenoid valve S1	ON	ON	OFF	OFF	OFF





REPAIR OR REPLACE TRANSMISSION WIRE

